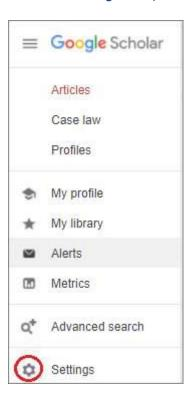
## Google Scholar and UCL / Institutional access

You can link Google Scholar to your institutional / UCL account, and thus avail yourself of associated library resources via your Google Scholar searches. This will avoid the usual limits imposed on Google Scholar results.

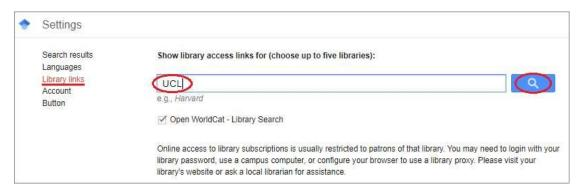
1. Click the "burger" *menu* in the top-left.



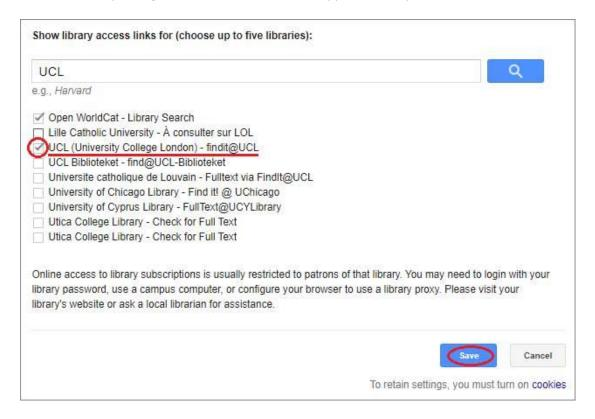
2. Select the *Settings* icon (the "cog" at the bottom of the list).



3. Select *Library links* from the subheadings down the left-hand side. Type *UCL* into the search box and press the *Search* icon (magnifying glass).

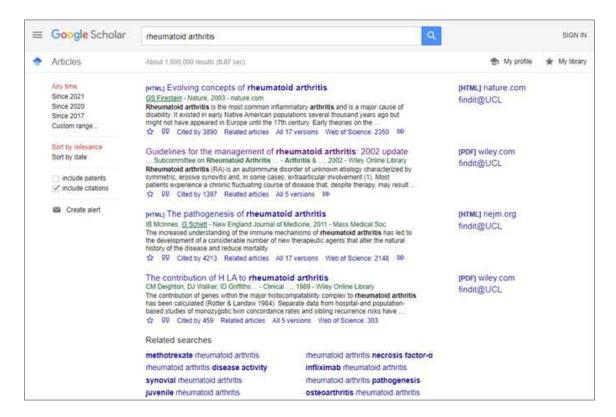


4. Select *University College London* from the list that appears, then press the *Save* button.



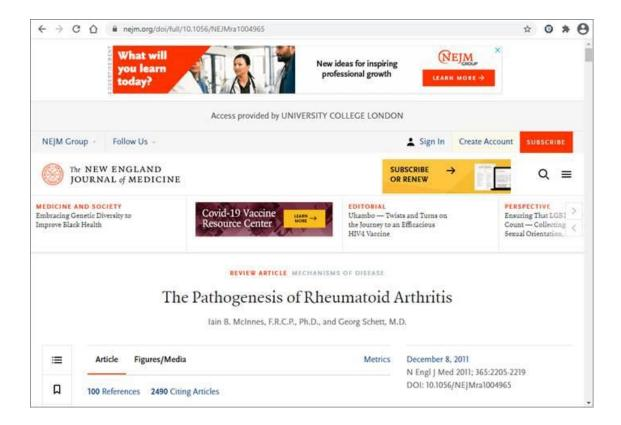
5. You should now be able to download the found resources via UCL's paid for licensing agreements).

## Here's the results from a test search -:



Selecting the usual (uppermost in the screenshots) link to the right of a search result will bring up the paper via Google Scholar in the usual manner (i.e. you may find your access is denied).





Selecting the UCL link (lower of the two links in the screenshots on the right of a search result) will bring up the paper via UCL's paid-for subscriptions (i.e. you should have access to it). You may wish to sign in via your UCL account via the link at the top-right of the UCL library page to ensure the full paper is available to you.

(If you are on a UCL office machine, or accessing via UCL's <u>Desktop Anywhere</u> system, or the computer is connected to the UCL network via <u>VPN</u>, the library system should be aware of this and give automatic authentication and access.



## Otherwise just sign in using the relevant links.)

